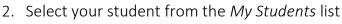
Accessing Report Cards in Parent Connection

Using the Parent Connection Mobile App

1. Login with your PIN and Password







3. Select the *Marks* section



4. Select the current grading window



5. Select the Report Card button



6. View your students Report Card

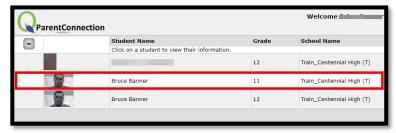


Using the Parent Connection Website

1. Login with your PIN and Password




2. Select your student



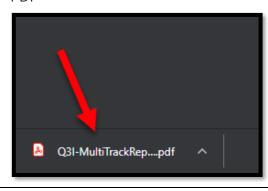
3. Select the Marks section



3. Select the *Report Card* hyperlink under the current grading window



4. The Report Card will download as a PDF



5. Click the PDF to view your students Report Card

